Andrea Ballew
Instructor profile ()
No. of responses = 28

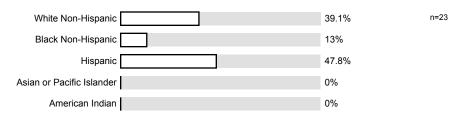


Survey Results   Survey Results	Overall indicators	
Legend   Relative Frequencies of answers   Sid. Dev.   Mean	2. About the Instructor:	av.=4.8
Legend   Relative Frequencies of answers   Sid. Dev.   Mean		
About Me:		Survey Results
Left pole	Legend Relative Frequencies of	
1. About Me:	Question text	eft pole n=No. of responses av.=Mean dev.=Std. Dev. ab.=Abstention
1.17 My class standing is:   94.4%   n=18   Sophomore (31-60 hours)   94.4%   n=18   Sophomore (31-60 hours)   0%   0%   0%   0%   0%   0%   0%   0		
1.17 My class standing is:   94.4%   n=18   Sophomore (31-60 hours)   94.4%   n=18   Sophomore (31-60 hours)   0%   0%   0%   0%   0%   0%   0%   0		
Preshman (0-30 hours)	1. About Me:	
Sophomore (31-60 hours   0%   0%   0%   0%   0%   0%   0%   0	1.1) My class standing is:	
More than 60 hours without any degree or certificate   0%		Freshman (0-30 hours) 94.4% n=18
Earned certificate or associate degree	So	phomore (31-60 hours) 0%
1-22   This semester   am enrolled in:   1-5 semester hours   34.8%   n=23	More than 60 hours without a	ny degree or certificate 0%
1-2) This semester I am enrolled in:  1-5 semester hours		
1-5 semester hours	Earned ba	chelor degree or higher 0%
1-5 semester hours	12) This appearant and appearant in	
13	This semester i am enrolled in:	
10-12 semester hours		
13 - 15 semester hours		
1.3    am predominantly:    A day student		
1.3) I am predominantly:  A day student		
A day student	Work	To selliester riours
An evening student 4.5%  1.4) I have a job at which I work:  1-13 hours per week 4.5%  1-25%  1-24  14-20 hours per week 4.3%  21-36 hours per week 4.5%  More than 36 hours per week 4.5%	1.3) I am predominantly:	
1.4) I have a job at which I work:  1-13 hours per week		A day student 95.5% n=22
1-13 hours per week		An evening student 4.5%
1-13 hours per week		
14-20 hours per week	1.4) I have a job at which I work:	
21-36 hours per week 16.7%  More than 36 hours per week 20.8%		1-13 hours per week 12.5% n=24
More than 36 hours per week 20.8%		14-20 hours per week 8.3%
<u> </u>		21-36 hours per week 16.7%
Not employed 41.7%	More t	han 36 hours per week 20.8%
		Not employed 41.7%

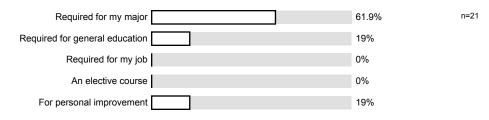





<sup>1.6)</sup> I am:



1.7) I am enrolled in this course because it is:

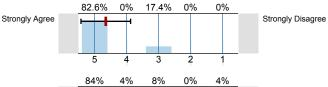


1.8) This class was taught:



### 2. About the Instructor:

<sup>2.1)</sup> The instructor communicated the subject matter clearly.



The instructor's lectures and classroom activities helped me to learn the material.




<sup>2.3)</sup> The instructor provided me with a course syllabus.




<sup>2.4)</sup> The instructor spoke clearly and understandably.



2.5) The instructor was genuinely interested in teaching.



n=23 av.=4.65 dev.=0.78



n=20 av.=4.8 dev.=0.62

The course covered what the course description said it would.

90% 5% 5% 0% 0% Strongly Agree

5

4

n=20 av.=4.85 dev.=0.49

Strongly Disagree

Expectations were clearly stated either verbally or in the syllabus.

88.9% 5.6% 5.6% 0% 0% Strongly Agree Strongly Disagree 5 4 3 2 1

n=18 av.=4.83 dev.=0.51

n=20 av.=4.75

dev.=0.64

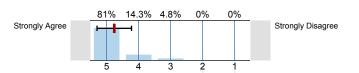
n=21 av.=4.76 dev.=0.54

The criteria used to assess student work were clear.

85% 5% 10% 0% Strongly Agree Strongly Disagree

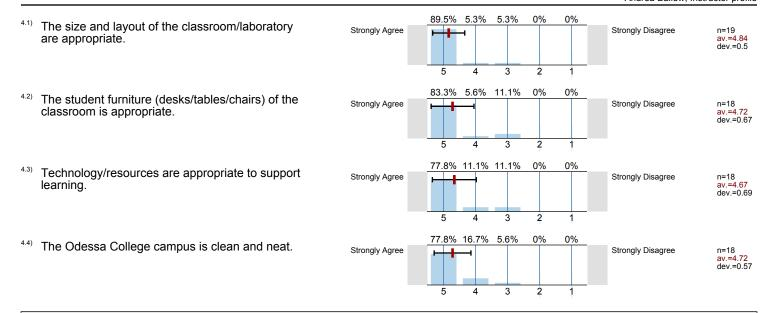
2

The workload was comparable to other courses at this level.



3

### 4. About the Campus:



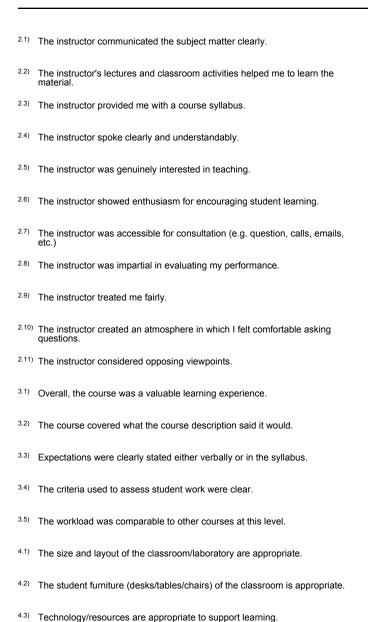
#### 5. Feedback/Comments

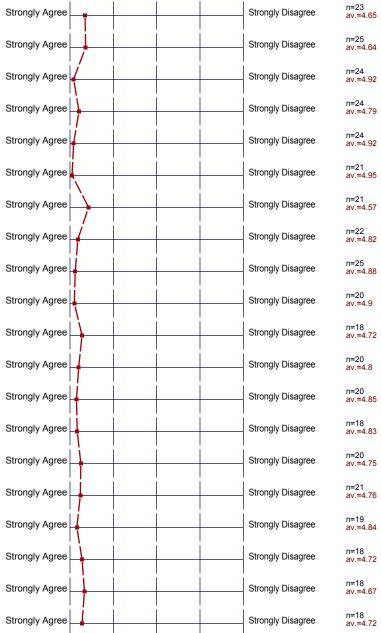
Thank you for taking the time to complete this survey!

## **Profile**

Compilation:

Instructor profile





4.4) The Odessa College campus is clean and neat.

# Profile

Compilation: Instructor profile

2. About the Instructor:



av.=4.8