## **Thomas Crawford**

Instructor profile ()
No. of responses = 68

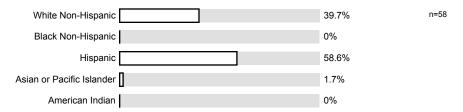


Survey Results  Legend Relative Frequencies of answers Std. Dev. Mean	Overall indicators					
Company   Comp	2. About the Instructor:		+ 5 4 3	2 1 -	av.=4.73 dev.=0.6	
Legend						
About Me:		Survey I	Results			
1. About Me:	Legend	Relative Frequencies of answers Std. Dev.	Mean			
1. About Me:   1.19   My class standing is:	Question text	Left pole		Right pole	av.=Mean dev.=Std. Dev.	
My class standing is:   Freshman (0-30 hours)		Scale	Histogram			
My class standing is:   Freshman (0-30 hours)	1 About Me:					
Freshman (0-30 hours)						
Sophomore (31-60 hours	1.1) My class standing is:					
More than 60 hours without any degree or certificate					n=62	
Earned certificate or associate degree						
Earned bachelor degree or higher						
1-2) This semester I am enrolled in:    1-5 semester hours						
1-5 semester hours		Earned bachelor degree or high	her	9.7%		
1-5 semester hours	40)					
1.3   Lam predominantly:    A day student	1.2) This semester I am enroll	led in:				
10-12 semester hours		1-5 semester ho	urs	26.6%	n=64	
13 - 15 semester hours		6-9 semester hor	urs	34.4%		
1.3) I am predominantly:  A day student		10-12 semester hor	urs	23.4%		
1.3) I am predominantly:  A day student		13 - 15 semester ho	urs	14.1%		
A day student		More than 15 semester ho	urs [	1.6%		
A day student						
An evening student	1.3) I am predominantly:					
1.4) I have a job at which I work:  1-13 hours per week		A day stude	ent	79.7%	n=64	
1-13 hours per week 8.3% n=60  14-20 hours per week 15%  21-36 hours per week 20%  More than 36 hours per week 18.3%		An evening stude	ent	20.3%		
1-13 hours per week 8.3% n=60  14-20 hours per week 15%  21-36 hours per week 20%  More than 36 hours per week 18.3%						
14-20 hours per week	1.4) I have a job at which I wo	ork:				
21-36 hours per week 20%  More than 36 hours per week 18.3%		1-13 hours per we	eek	8.3%	n=60	
More than 36 hours per week 18.3%		14-20 hours per we	eek	15%		
		21-36 hours per we	eek	20%		
Not employed 38.3%		More than 36 hours per we	eek	18.3%		
		Not employ	ved	38.3%		






<sup>1.6)</sup> I am:



1.7) I am enrolled in this course because it is:

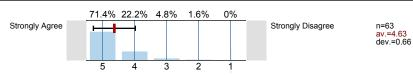


1.8) This class was taught:



#### 2. About the Instructor:


2.1) The instructor communicated the subject matter clearly.



2) The instructor's lectures and classroom activities helped me to learn the material.



<sup>2.3)</sup> The instructor provided me with a course syllabus.




2

<sup>2.4)</sup> The instructor spoke clearly and understandably.




2.5) The instructor was genuinely interested in teaching.



4

3

n=65 av.=4.75 dev.=0.5



The course covered what the course description said it would. 84.2% 12.3% 3.5% 0% 0%

Strongly Agree

5 4 3 2 1

9.1%

4

87.3%

n=57 av.=4.81 dev.=0.48

3.3) Expectations were clearly stated either verbally or in the syllabus. Strongly Agree

83.9% 14.3% 1.8% 0% 0%

Strongly Disagree

1.8%

3

1.8%

2

n=56 av.=4.82 dev.=0.43

> n=55 av.=4.82

dev.=0.55

3.4) The criteria used to assess student work were clear. Strongly Agree

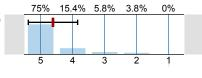
Strongly Disagree

Strongly Disagree

3.5) Th

The workload was comparable to other courses at this level.

Strongly Agree

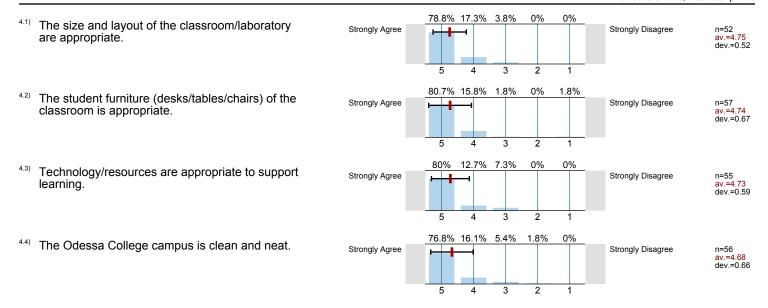


Strongly Disagree

n=52 av.=4.62 dev.=0.77

### 4. About the Campus:

Page 4



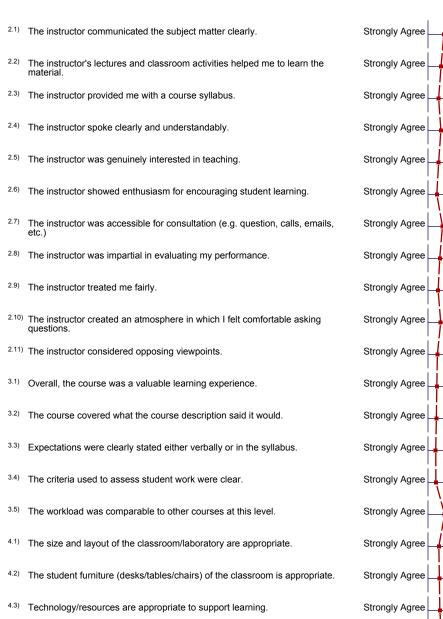
#### 5. Feedback/Comments

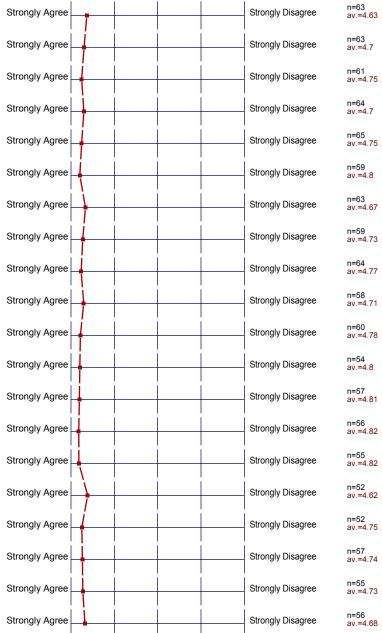
Thank you for taking the time to complete this survey!

## **Profile**

Compilation:

Instructor profile





The Odessa College campus is clean and neat.

av.=4.73

# Profile

Compilation: Instructor profile

2. About the Instructor:

