
Horace Griffin

Instructor profile ()
No. of responses = 40

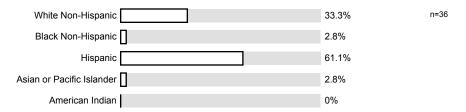


Survey Results Legend Relative Frequencies of answers Stid. Dev. Mean Question text Left pole 25% 0% 50% 0% 25% Right pole 32% Absention About Me: 1.17 My class standing is: Freshman (0-30 hours) Sophomore (31-60 hours) Barned certificate or associate degree Earned bachelor degree or higher 1.2 This semester I am enrolled in: 1.5 semester hours 1.6 semester hours 1.7 semester hours	Overall indicators				
Legend Relative Frequencies of answers Sit. Dov. Mean 25% 0% 50% 0% 25% Right pole Inflore frequencies of answers Sit. Dov. Mean 25% 0% 50% 0% 25% Right pole Inflore frequencies of answers Sit. Dov. Mean 25% 0% 50% 0% 25% Right pole Inflore frequencies of answers Sit. Dov. Mean 25% Mean	2. About the Instructor:		+ 5 4 3	2 1	av.=4.61 dev.=0.77
Legend					
1. About Me:		Survey	Results		
1. About Me:					
Let pale Scale Seale S	Legend				
1. About Me: 179 My class standing is:	Question text	Left pole		Right pole	av.=Mean dev.=Std. Dev.
13					
13					
Freshman (0-30 hours)	1. About Me:				
Sophomore (31-60 hours) 32.4%	1.1) My class standing is:				
More than 60 hours without any degree or certificate 0%		Freshman (0-30 ho	ours)	64.7%	n=34
Earned certificate or associate degree 2,9%		Sophomore (31-60 ho	ours)	32.4%	
122 This semester am enrolled in:		More than 60 hours without any degree or certification	icate	0%	
1-2 This semester I am enrolled in: 1-5 semester hours		Earned certificate or associate de	gree 📗	2.9%	
1-5 semester hours		Earned bachelor degree or hi	gher	0%	
1-5 semester hours					
1.3 Lam predominantly: A day student	1.2) This semester I am enrolled	d in:			
10-12 semester hours 37.8% 13 - 15 semester hours 40.5% More than 15 semester hours 5.4% 1.3) I am predominantly: A day student 97.2% n=36 An evening student 2.8% 1.4) I have a job at which I work: 1-13 hours per week 13.5% n=37 14-20 hours per week 10.8% 21-36 hours per week 5.4%		1-5 semester h	ours	8.1%	n=37
13 - 15 semester hours		6-9 semester h	iours	8.1%	
1.3) am predominantly: A day student		10-12 semester h	iours	37.8%	
1.3) I am predominantly: A day student		13 - 15 semester h	iours	40.5%	
A day student		More than 15 semester h	iours 🗌	5.4%	
A day student					
An evening student 2.8% 1.4) I have a job at which I work: 1-13 hours per week	1.3) I am predominantly:				
1.4) I have a job at which I work: 1-13 hours per week		A day stu	dent	97.2%	n=36
1-13 hours per week		An evening stu	ident 🗌	2.8%	
1-13 hours per week					
14-20 hours per week	1.4) I have a job at which I work	• •			
21-36 hours per week 27% More than 36 hours per week 5.4%		1-13 hours per v	week	13.5%	n=37
More than 36 hours per week 5.4%		14-20 hours per v	week	10.8%	b
		21-36 hours per v	week	27%	
Not employed 43.2%		More than 36 hours per v	week	5.4%	
		Not emplo	oyed	43.2%	

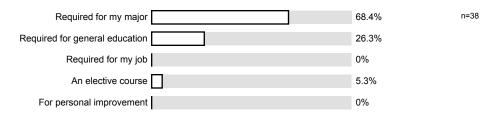
^{1.5)} I am a:




^{1.6)} I am:



1.7) I am enrolled in this course because it is:

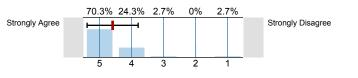


1.8) This class was taught:

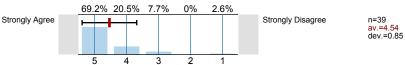


2. About the Instructor:

^{2.1)} The instructor communicated the subject matter clearly.



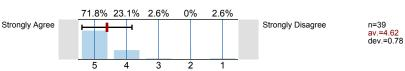
2) The instructor's lectures and classroom activities helped me to learn the material.




^{2.3)} The instructor provided me with a course syllabus.



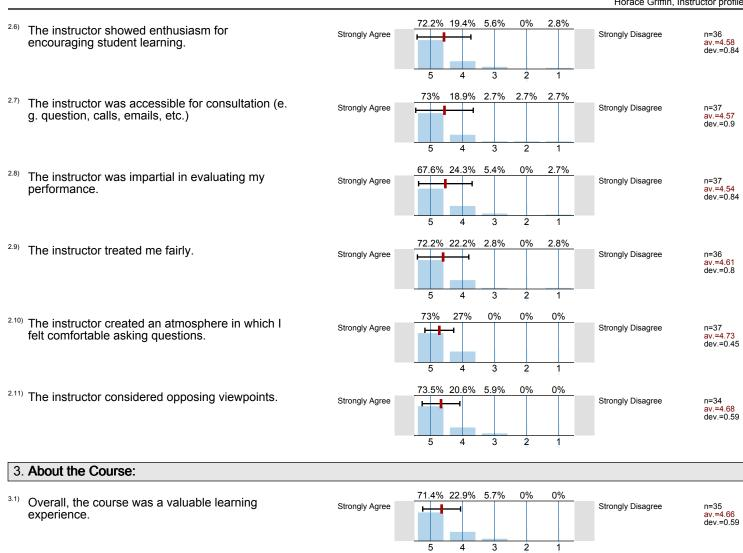
^{2.4)} The instructor spoke clearly and understandably.

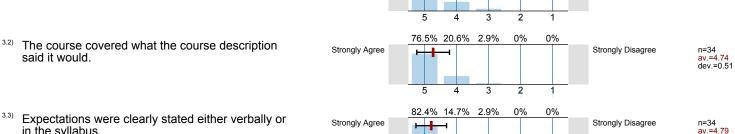


2.5) The instructor was genuinely interested in teaching.



n=37 av.=4.59 dev.=0.8









2

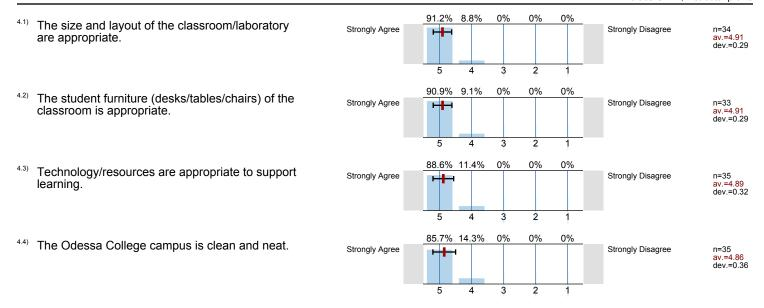
3

The criteria used to assess student work were clear.

The workload was comparable to other courses at this level.

4. About the Campus:

dev.=0.48




5. Feedback/Comments

Thank you for taking the time to complete this survey!

Profile

Compilation:

Instructor profile



Profile

Compilation: Instructor profile

2. About the Instructor:



av.=4.61