Deborah Hargis Instructor profile () No. of responses = 42

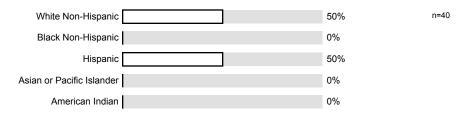


Overall indicators				
2. About the Instructor:		+ 5 4 3	2 1	av.=4.7 dev.=0.62
Survey Results				
Legend	Relative Frequencies of answers Std. Dev.	Mean 0% 50% 0% 25%		
Question text	Left pole		Right pole	n=No. of responses av.=Mean dev.=Std. Dev. ab.=Abstention
	Scale 5	4 3 2 1 Histogram		
1. About Me:				
1.1) My class standing is:				
	Freshman (0-30 ho	ours)	70).7% n=41
	Sophomore (31-60 ho	ours)	24	1.4%
	More than 60 hours without any degree or certification	cate	2.4	4%
	Earned certificate or associate de	gree	0%	%
	Earned bachelor degree or high	gher 🛮	2.	4%
1.2) This semester I am enrol	led in:			
	1-5 semester h	ours	9.5	5% n=42
	6-9 semester h	ours	19	9%
	10-12 semester h	ours	35	5.7%
	13 - 15 semester h	ours	33	3.3%
	More than 15 semester h	ours 🛮	2.4	4%
1.3) I am predominantly:				
	A day stu	dent	92	2.3% n=39
	An evening stud	dent	7.	7%
1.4) I have a job at which I wo	ork:			
-	1-13 hours per w	veek	10	0% n=40
	14-20 hours per w		12	2.5%
	21-36 hours per w			0%
	More than 36 hours per w	veek	15	5%
	Not emplo	byed	42	2.5%

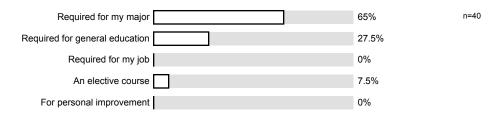





^{1.6)} I am:



1.7) I am enrolled in this course because it is:

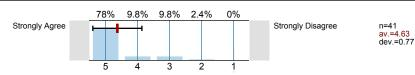


This class was taught:

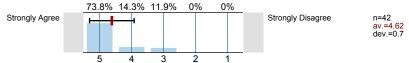


2. About the Instructor:


^{2.1)} The instructor communicated the subject matter clearly.



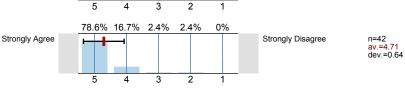
The instructor's lectures and classroom activities helped me to learn the material.




^{2.3)} The instructor provided me with a course syllabus.



^{2.4)} The instructor spoke clearly and understandably.

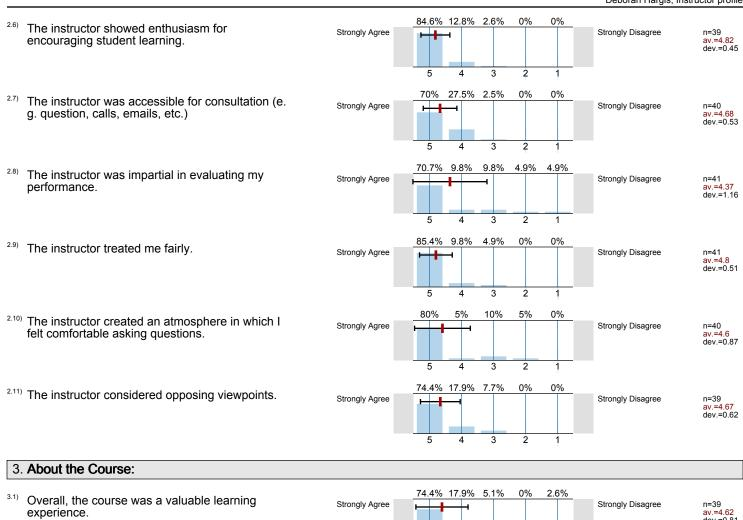


The instructor was genuinely interested in teaching.



4

n=40 av.=4.9 dev.=0.3



av.=4.62 dev.=0.81

The course covered what the course description said it would.

81.6% 15.8% 2.6% 0% 0% Strongly Agree

30%

67.5%

n=38 av.=4.79 dev.=0.47

Expectations were clearly stated either verbally or in the syllabus.

Strongly Agree

81.1% 18.9% 0% 0% 0% Strongly Disagree 5 3 2 1

2.5%

3

n=37 av.=4.81 dev.=0.4

The criteria used to assess student work were clear.

Strongly Agree

Strongly Disagree

Strongly Disagree

n=40 av.=4.65 dev.=0.53

The workload was comparable to other courses at this level.

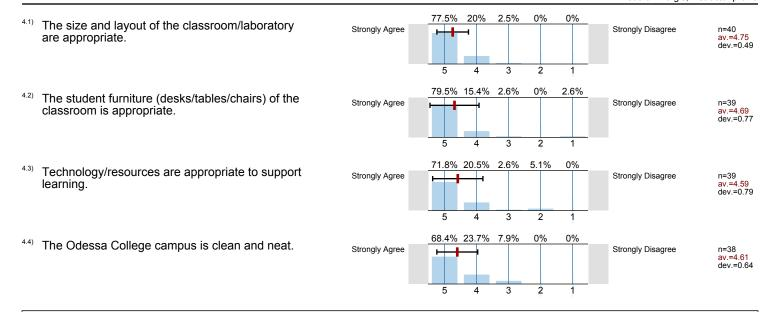
Strongly Agree

63.2% 23.7% 7.9% 5.3% 0% Strongly Disagree 5 2

2

n=38 av.=4.45 dev.=0.86

4. About the Campus:



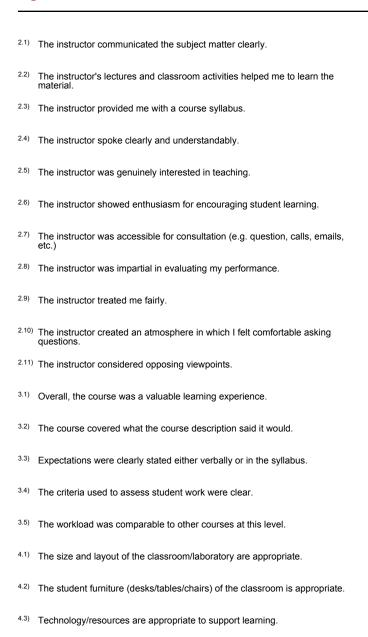
5. Feedback/Comments

Thank you for taking the time to complete this survey!

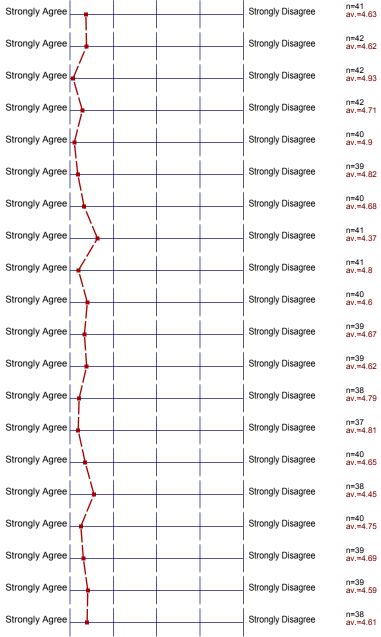
Profile

Compilation:

Instructor profile



The Odessa College campus is clean and neat.



Profile

Compilation: Instructor profile

2. About the Instructor:



av.=4.7