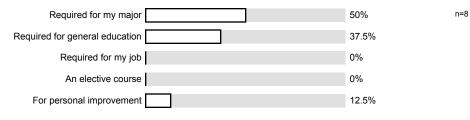
Janet Matthews
Instructor profile ()
No. of responses = 9



Overall indicators				
2. About the Instructor:		+ 5 4 3 	2 1	av.=4.96 dev.=0.13
	Survey	Results		
Legend	Relative Frequencies of answers Std. Dev.	Mean		
Question text	Left pole	0% 50% 0% 25%	Right pole	n=No. of responses av.=Mean dev.=Std. Dev. ab.=Abstention
	Scale	4 3 2 1 Histogram		
1. About Me:				
1.1) My class standing is:				
	Freshman (0-30 hou	urs)	100%	n=6
	Sophomore (31-60 hou	urs)	0%	
	More than 60 hours without any degree or certific	ate	0%	
	Earned certificate or associate deg	ree	0%	
	Earned bachelor degree or hig	her	0%	
1.2) This semester I am enrol	llad in			
mis semester ram emo			44.40	- 0
	1-5 semester ho		11.1%	n=9
	6-9 semester ho		33.3%	
	10-12 semester ho		44.4%	
	13 - 15 semester ho More than 15 semester ho		0%	
	wore than 10 semester no	uis	0 70	
1.3) I am predominantly:				
	A day stud	lent	25%	n=8
	An evening stud	lent	75%	
1.4) I have a job at which I wo	ork:			
	1-13 hours per we	eek	12.5%	n=8
	14-20 hours per we	eek	0%	
	21-36 hours per we	eek	37.5%	
	More than 36 hours per we	eek	50%	
	Not employ	yed	0%	

n=8

^{1.5)} I am a: Male 25% Female 75% ^{1.6)} I am: White Non-Hispanic 25% Black Non-Hispanic 0% Hispanic 62.5% Asian or Pacific Islander 12.5% 0% American Indian 1.7) I am enrolled in this course because it is:

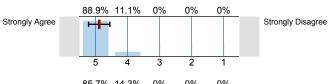


This class was taught:



2. About the Instructor:


^{2.1)} The instructor communicated the subject matter clearly.



n=9 av.=4.89 dev.=0.33

n=7 av.=4.86 dev.=0.38

The instructor's lectures and classroom activities helped me to learn the material.



5 3 2 1

^{2.3)} The instructor provided me with a course syllabus.



n=9 av.=5 dev.=0

^{2.4)} The instructor spoke clearly and understandably.

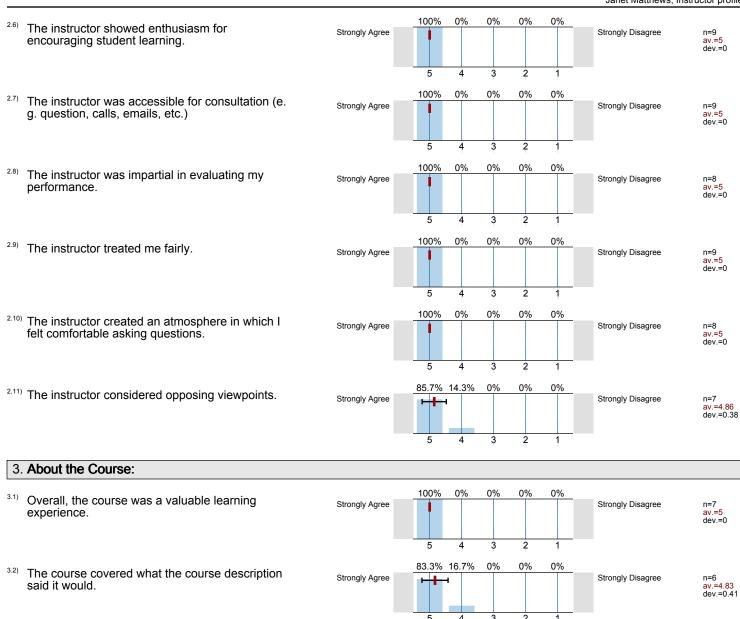


n=8 av.=4.88 dev.=0.35 2


The instructor was genuinely interested in teaching.



n=9 av.=5 dev.=0



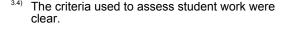
3 3/	
3.3)	Expectations were clearly stated either verbally or
	in the syllabus.




0%

0%

Strongly Disagree





100%

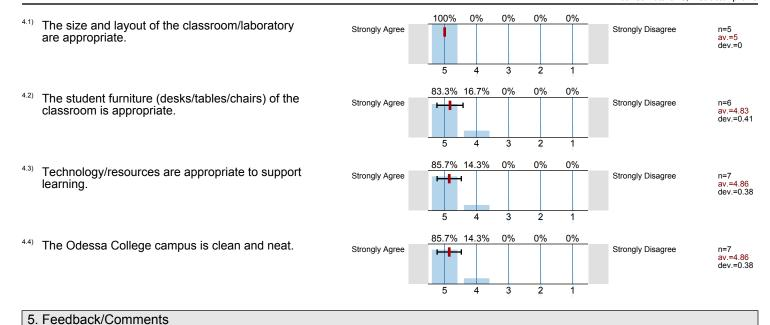
Strongly Agree

0%

0%

The workload was comparable to other courses at this level.

4. About the Campus:



Thank you for taking the time to complete this survey!

n=7 av.=4.86

n=9 av.=5

n=8

n=9 av.=5

n=9

n=9

n=8

n=9 av.=5

n=8 av.=5

n=6

n=6 av.=5

n=6

n=5 av.=5

n=5 av.=5

n=6 av.=4.83

n=7 av.=4.86


n=7 av.=4.86

av.=4.88

Profile

Compilation:

Instructor profile



av.=4.96

Profile

Compilation: Instructor profile

2. About the Instructor:

