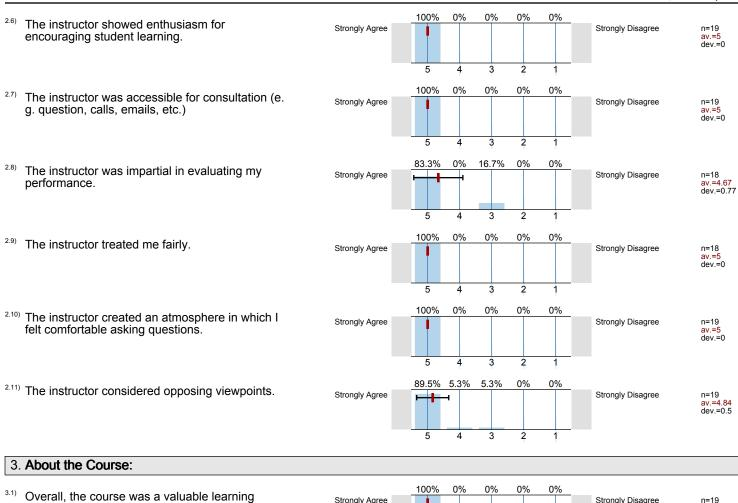
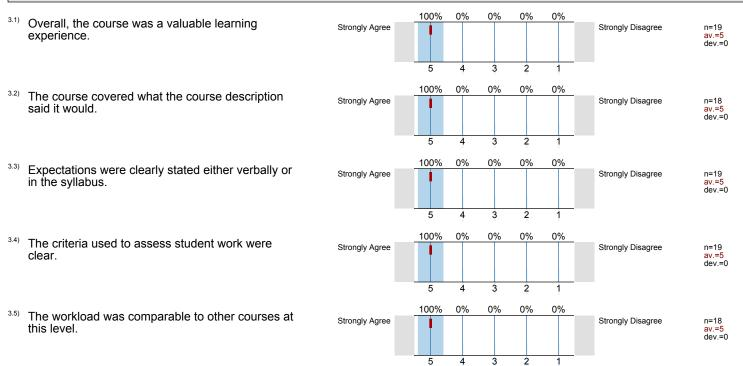
Jennifer Sutherland
Instructor profile ()
No. of responses = 19



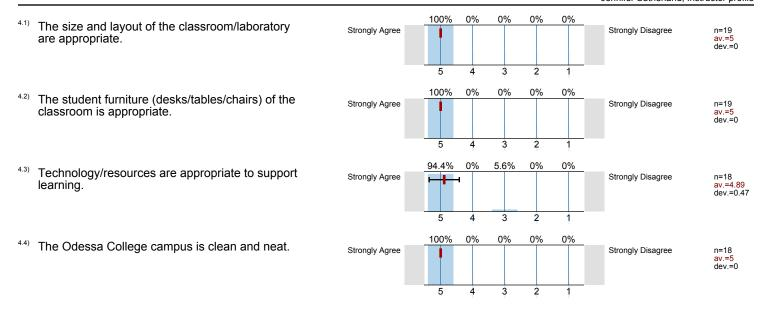
Survey Results Legend Relative Frequencies of answers Stid. Dev. Mean Question text Left pole 25% 0% 50% 0% 25% Right pole 32% Absention av Absention 44.4% More than 60 hours without any degree or certificate Earned certificate or associate degree Earned bachelor degree or higher 170 This semester I am enrolled in: 1.5 semester hours 1.6 semester hours 1.7 semester hours	Overall indicators				
Legend Question text Let port 25% 0% 50% 0% 25% Right pole I. About Me: 1. About Me	2. About the Instructor:		+ 5 4 3	2 1	av.=4.93 dev.=0.19
Legend Question text Legiple 25% 0% 50% 0% 25% Right pole and does standing is: Freshman (0-30 hours) Sophomore (31-60 hours) Sophomore (31-60 hours) Earned certificate or associate degree Earned bachelor degree or higher 1.7 This semester I am enrolled in: 1.7 Semester hours 1.8 A day student 1.9 I am predominantly: A day student An evening student 1.9 I have a job at which I work: 1.1 I have a job at which I work: 1.1 I have a job at which I work: 1.2 This per week 1.3 Hours per week 1.4 20 hours per week 1.4 20 hours per week 1.4 20 hours per week 1.4 21 hours per week 1.4 21 hours per week 1.5 Sown son w					
1. About Me:		Survey	Results		
Left pole	Legend	Relative Frequencies of answers Std. Dev.	Mean		
1. About Me:	Question text	Left pole		Right pole	av.=Mean dev.=Std. Dev.
1.1) My class standing is: Freshman (0-30 hours)					
1.1) My class standing is: Freshman (0-30 hours)	A Abanabaa				
Freshman (0-30 hours)	1. About Me:				
Sophomore (31-60 hours)	1.1) My class standing is:				
More than 60 hours without any degree or certificate 0%		Freshman (0-30 ho	urs)	55.6%	n=18
Earned certificate or associate degree 0%		Sophomore (31-60 ho	urs)	44.4%	
122 This semester am enrolled in: 1-5 semester hours		More than 60 hours without any degree or certifi	cate	0%	
1-2 This semester I am enrolled in: 1-5 semester hours		Earned certificate or associate de	gree	0%	
1-5 semester hours		Earned bachelor degree or high	gher	0%	
1-5 semester hours					
1.4 I have a job at which I work: 1.3 1.4 I have a job at which I work: 1.4 1.5	1.2) This semester I am enrolle	ed in:			
10-12 semester hours 38.9% 13 - 15 semester hours 0% More than 15 semester hours 0% 1.3) I am predominantly: A day student 00% 1.4) I have a job at which I work: 1-13 hours per week 05.3% n=19 14-20 hours per week 021.1% 21-36 hours per week 021.1% More than 36 hours per week 010.5%		1-5 semester h	ours	11.1%	n=18
13 - 15 semester hours		6-9 semester he	ours	44.4%	
1.3) am predominantly: A day student		10-12 semester he	ours	38.9%	
1.3) am predominantly: A day student		13 - 15 semester he	ours 🗌	5.6%	
A day student		More than 15 semester he	ours	0%	
A day student					
An evening student 0% 1.4) I have a job at which I work: 1-13 hours per week 5.3% n=19 14-20 hours per week 21.1% 21-36 hours per week 21.1% More than 36 hours per week 10.5%	1.3) I am predominantly:				
1.4) I have a job at which I work: 1-13 hours per week		A day stu	dent	100%	n=17
1-13 hours per week 5.3%		An evening stud	dent	0%	
1-13 hours per week 5.3%					
14-20 hours per week	1.4) I have a job at which I wo	rk:			
21-36 hours per week 21.1% More than 36 hours per week 10.5%		1-13 hours per w	veek	5.3%	n=19
More than 36 hours per week 10.5%		14-20 hours per w	veek	21.1%	,
		21-36 hours per w	veek	21.1%	
Not employed 42.1%		More than 36 hours per w	veek	10.5%	
		Not emplo	pyed	42.1%	

^{1.5)} I am a: 11.8% n=17 Male Female 88.2% ^{1.6)} I am: n=19 White Non-Hispanic 15.8% Black Non-Hispanic 0% Hispanic 84.2% Asian or Pacific Islander 0% 0% American Indian 1.7) I am enrolled in this course because it is: Required for my major 87.5% n=16 Required for general education 6.3% Required for my job 0% An elective course 6.3% For personal improvement 0% This class was taught: Online 0% n=18 In a classroom 100% 2. About the Instructor: 89.5% 10.5% 0% 0% 0% ^{2.1)} The instructor communicated the subject matter n=19 av.=4.89 dev.=0.32 Strongly Agree Strongly Disagree clearly. 88.9% 11.1% 0% 0% 0% The instructor's lectures and classroom activities Strongly Disagree n=18 av.=4.89 dev.=0.32 Strongly Agree helped me to learn the material. 5 4 3 2 1 94.4% 5.6% ^{2.3)} The instructor provided me with a course syllabus. Strongly Agree n=18 av.=4.94 dev.=0.24 Strongly Disagree 4 3 2 100% 0% 0% 0% 0% ^{2.4)} The instructor spoke clearly and understandably. n=19 av.=5 dev.=0 Strongly Agree Strongly Disagree 3 2 5 100% 0% 0% 0% The instructor was genuinely interested in n=19 av.=5 dev.=0 Strongly Agree Strongly Disagree teaching. 3





4. About the Campus:



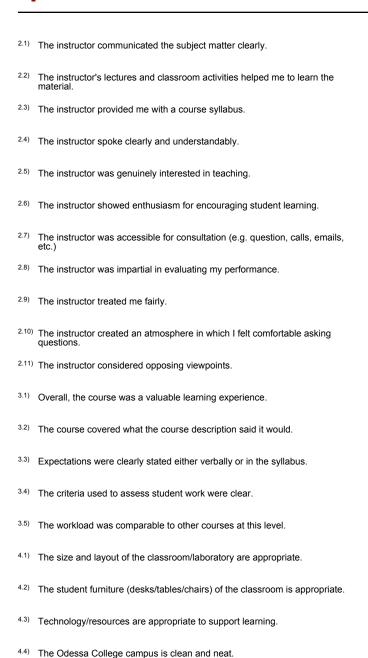
5. Feedback/Comments

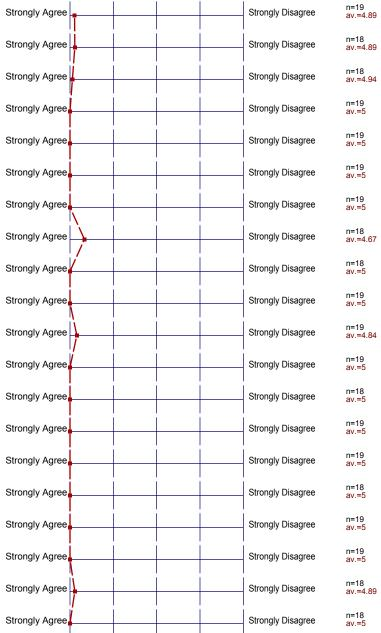
Thank you for taking the time to complete this survey!

Profile

Compilation:

Instructor profile





Profile

Compilation: Instructor profile

2. About the Instructor:

