Anna Taylor
Instructor profile ()
No. of responses = 18

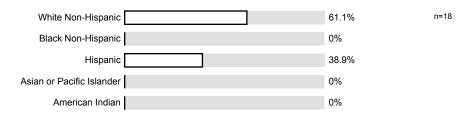


Overall indicators				
2. About the Instructor:		+ 5 4 3	2 1	av.=4.63 dev.=0.81
	Survey	Results		
Legend	Relative Frequencies of answers Std. Dev.	Mean		
Question text	Left pole	0% 50% 0% 25%	Right pole	n=No. of responses av.=Mean dev.=Std. Dev. ab.=Abstention
	Scale	Histogram		
1. About Me:				
1.1) My class standing is:				
Wy class startaing is.	Freshman (0-30 ho	urs)	52.9%	n=17
	Sophomore (31-60 hou		35.3%	
	More than 60 hours without any degree or certific		11.8%	
	Earned certificate or associate deg		0%	
	Earned bachelor degree or hig	her	0%	
1.2) This semester I am enrolle	ed in:			
	1-5 semester ho	ours	11.1%	n=18
	6-9 semester ho	ours	22.2%	
	10-12 semester ho	ours	50%	
	13 - 15 semester ho	ours	11.1%	
	More than 15 semester ho	ours	5.6%	
1.3) I am predominantly:				
i am predominantly.	A day stud	Nont	43.8%	n=16
	An evening stud		56.3%	11-10
	All evening state	Jent	30.376	
1.4) I have a job at which I wor	rk:			
•	1-13 hours per w	eek 🗍	5.9%	n=17
	14-20 hours per w	_	11.8%	
	21-36 hours per w		17.6%	
	More than 36 hours per w		41.2%	
	Not employ	yed	23.5%	






<sup>1.6)</sup> I am:



1.7) I am enrolled in this course because it is:

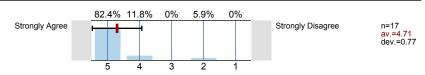


1.8) This class was taught:

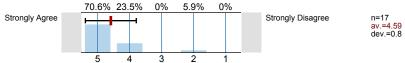


### 2. About the Instructor:


2.1) The instructor communicated the subject matter clearly.



The instructor's lectures and classroom activities helped me to learn the material.



<sup>2.3)</sup> The instructor provided me with a course syllabus.

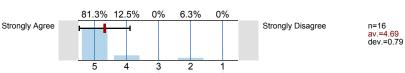


2


4

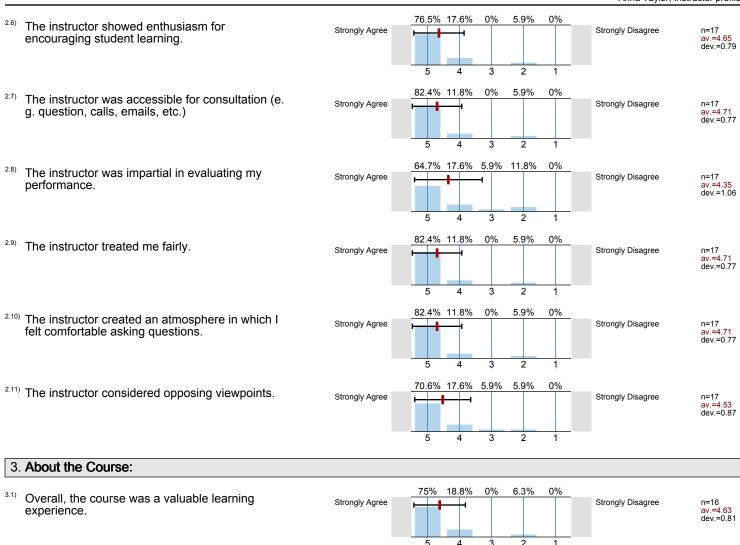
3

<sup>2.4)</sup> The instructor spoke clearly and understandably.



2.5) The instructor was genuinely interested in teaching.





The course covered what the course description said it would.

76.5% 17.6% 0% 5.9% 0% Strongly Agree

n=17 av.=4.65 dev.=0.79

Strongly Disagree

Expectations were clearly stated either verbally or in the syllabus.

80% 13.3% 0% 6.7% 0% Strongly Agree Strongly Disagree 5 4 3 2 1

n=15 av.=4.67 dev.=0.82

The criteria used to assess student work were clear.

73.3% 20% 6.7% 0% Strongly Agree Strongly Disagree 5 3 2

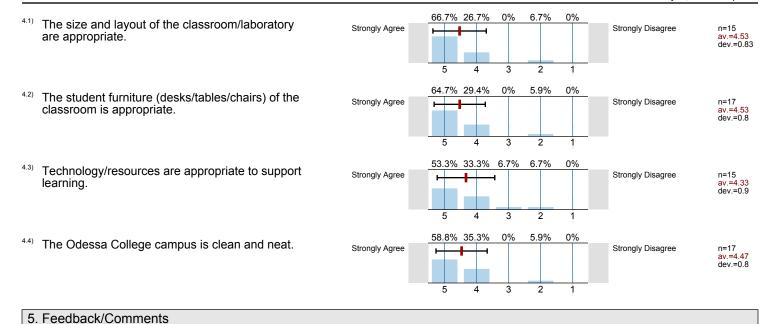
n=15 av.=4.6 dev.=0.83

n=15 av.=4.47 dev.=0.92

The workload was comparable to other courses at this level.

66.7% 20% 6.7% 6.7% 0% Strongly Agree Strongly Disagree 5 2

## 4. About the Campus:

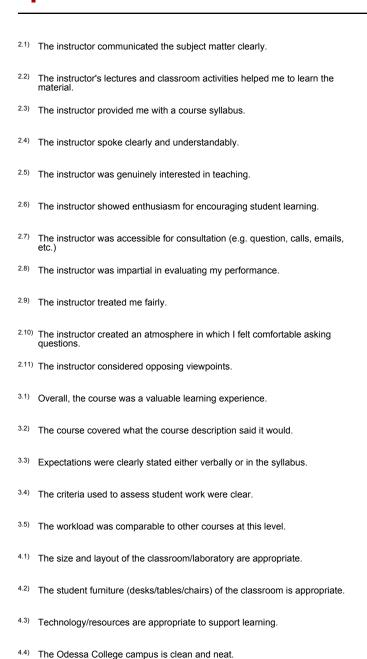


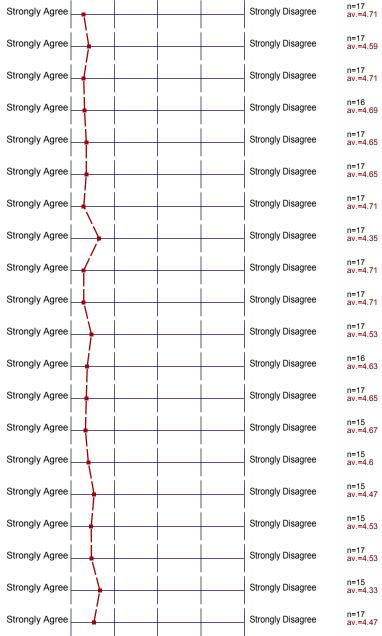
Thank you for taking the time to complete this survey!

## **Profile**

Compilation:

Instructor profile





# Profile

Compilation: Instructor profile

2. About the Instructor:



av.=4.63