Melissa Wells

Instructor profile ()
No. of responses = 43

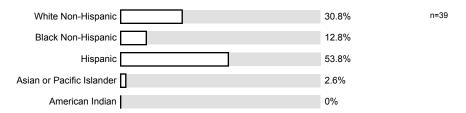


2. About the Instructor: Survey Results Survey Results	Overall indicators				
Legend	2. About the Instructor:		+ 5 4 3	2 1 -	av.=4.81 dev.=0.48
Legend					
1. About Me: 1.17		Survey	/ Results		
1. About Me: 1.17					
1. About Me:	Legend				
1. About Me:	Question text	Left pole		Right pole	dev.=Std. Dev.
1.10 My class standing is: Freshman (0-30 hours)					
1.10 My class standing is: Freshman (0-30 hours)					
Freshman (0-30 hours) 82.9% n=41	1. About Me:				
Sophomore (31-60 hours) 14.6% More than 60 hours without any degree or certificate 2.4% Earned certificate or associate degree 0% 0% 120 This semester I am enrolled in: 1-5 semester hours 4.8% n=42 6-9 semester hours 16.7% 10-12 semester hours 40.5% 13-15 semester hours 31% 14.9% 15.3% 15 semester hours 7.1% 15.3% 15 semester hours 16.7% 15.3% 15 semester hours 16.7% 16	1.1) My class standing is:				
More than 60 hours without any degree or certificate 2.4%		Freshman (0-30 h	ours)	82.9	% n=41
Earned certificate or associate degree 0%		Sophomore (31-60 h	ours)	14.69	%
Earned bachelor degree or higher		More than 60 hours without any degree or certif	ficate	2.4%	ı
1.2) This semester I am enrolled in: 1.5 semester hours		Earned certificate or associate de	egree	0%	
1-5 semester hours		Earned bachelor degree or h	igher	0%	
1-5 semester hours					
16.7% 10-12 semester hours	1.2) This semester I am enro	lled in:			
10-12 semester hours		1-5 semester h	nours	4.8%	n=42
13 - 15 semester hours		6-9 semester h	nours	16.79	%
1.3 I am predominantly: 7.1% 94.7% n=38		10-12 semester h	nours	40.59	%
1.3) am predominantly: A day student		13 - 15 semester h	nours	31%	
A day student		More than 15 semester h	nours	7.1%	
A day student					
1.4) I have a job at which I work: 1-13 hours per week	1.3) I am predominantly:				
1.4) I have a job at which I work: 1-13 hours per week		A day stu	udent	94.79	% n=38
1-13 hours per week		An evening stu	udent	5.3%	
1-13 hours per week					
14-20 hours per week	1.4) I have a job at which I we	ork:			
21-36 hours per week 26.2% More than 36 hours per week 19%		1-13 hours per	week 📗	2.4%	n=42
More than 36 hours per week19%		14-20 hours per	week	7.1%	
		21-36 hours per	week	26.20	%
Not employed 45.2%		More than 36 hours per	week	19%	
		Not empl	oyed	45.20	%

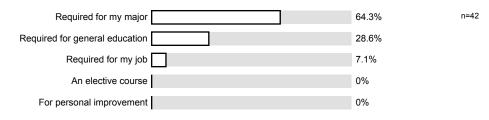
^{1.5)} I am a:




^{1.6)} I am:



1.7) I am enrolled in this course because it is:



1.8) This class was taught:



2. About the Instructor:


2.1) The instructor communicated the subject matter clearly.




The instructor's lectures and classroom activities helped me to learn the material.



^{2.3)} The instructor provided me with a course syllabus.

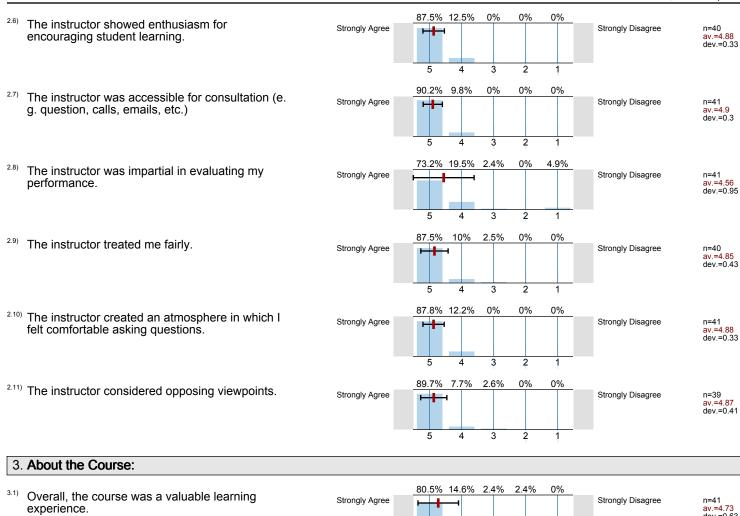


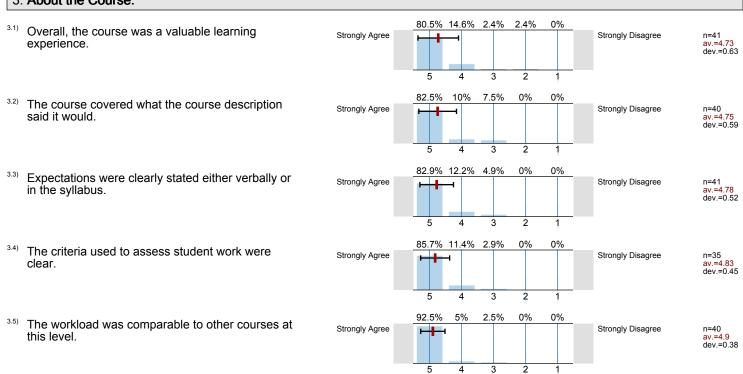
^{2.4)} The instructor spoke clearly and understandably.



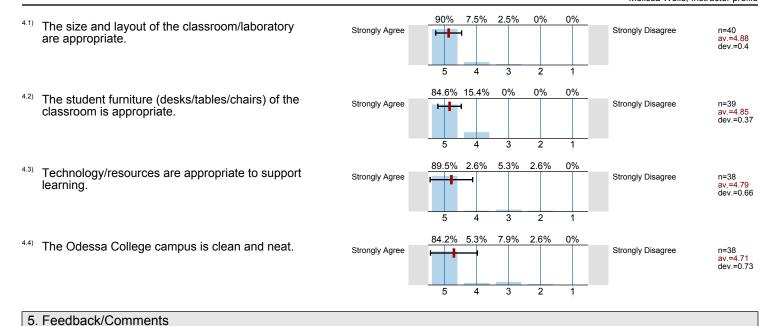
2.5) The instructor was genuinely interested in teaching.







4. About the Campus:

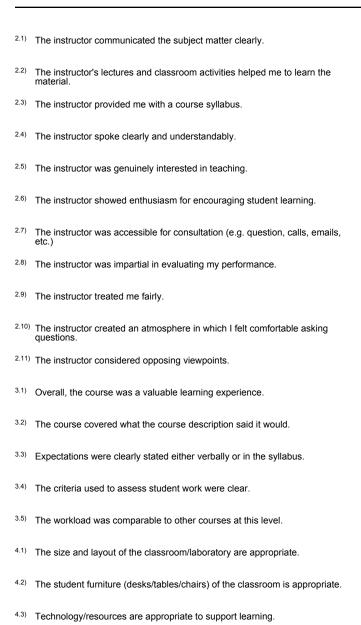


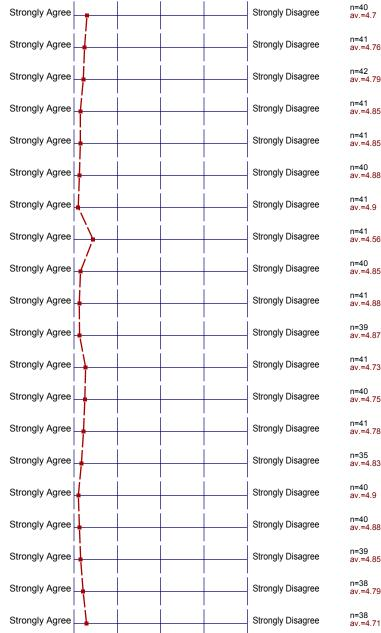
Thank you for taking the time to complete this survey!

Profile

Compilation:

Instructor profile





4.4) The Odessa College campus is clean and neat.

av.=4.81

Page 6

Profile

Compilation: Instructor profile

2. About the Instructor:

07/05/2011

